

PRECISION MICROHYDRAULICS

RODUCT DATA SHEET

250 SERIES SOLENOID VALVE

The Lee Company's newest 250 Series Solenoid Valve combines the added porting flexibility of our Flange Mount 250 Series Solenoid Valve with our field proven Piloting Solenoid coil. The one-piece MultiSeal provides reliable sealing both axially and radially minimizing the size of the hydraulic interface. It's omni-directional design allows porting flexibility without the need for O-Rings or anti-Extrusion Rings.

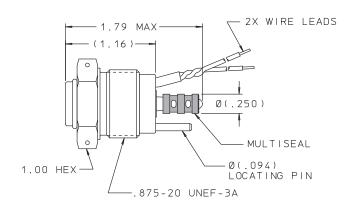
Available in normally open and normally closed models, the single coil 250 Series Solenoid Valve weighs only 0.14 pounds and consumes just 7.8 watts at 28 Vdc.

Please contact your local Lee Sales Engineer for additional information and technical assistance.

- 2 position, 3-way, 3000 psi
- Captive retainer nut (no special tools required)
- 3500 Lohm restriction (0.3 GPM minimum flow at 3000 psid)
- 18 32 Vdc, 7.8 Watts
- -65°F to +275°F temperature range
- Integral safety screen, 0.004 inch hole size
- 0.14 lbs. maximum weight, single coil version
- Endurance tested to 1,000,000 cycles

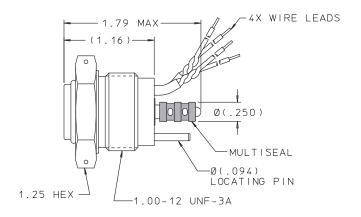


Single Coil Solenoid Valve



SINGLE COIL VALVES		
PART NUMBER	TYPE	TEST FLUID
SDBB2531002A	Normally Open	Phosphate Ester
SDBB2531003A	Normally Closed	Phosphate Ester
SDBB2531012A	Normally Open	MIL-PRF-5606, MIL-PRF-83282
SDBB2531013A	Normally Closed	MIL-PRF-5606, MIL-PRF-83282

Dual Coil Solenoid Valve



DUAL COIL VALVES			
PART NUMBER	TYPE	TEST FLUID	
SDBB2532002A	Normally Open	Phosphate Ester	
SDBB2532003A	Normally Closed	Phosphate Ester	
SDBB2532012A	Normally Open	MIL-PRF-5606, MIL-PRF-83282	
SDBB2532013A	Normally Closed	MIL-PRF-5606, MIL-PRF-83282	

250 SERIES SOLENOID VALVE

SPECIFICATIONS

Flow Restriction: 3500 Lohms

Leakage:

Type: 2 position, 3-way Voltage: 18 Vdc to 32.2 Vdc

4050 psid maximum transient

Pressure: 3000 psid operating Current Drain: Single Coil – 0.28 Amps at 28 Vdc and 70°F (7.8 Watts)

Dual Coil - 0.35 Amps per coil at 28 Vdc and 70°F (9.8 Watts)

4500 psi proof
7500 psi burst

Weight: Single Coil - 0.14 lbs. maximum

Dual Coil - 0.21 lbs. maximum

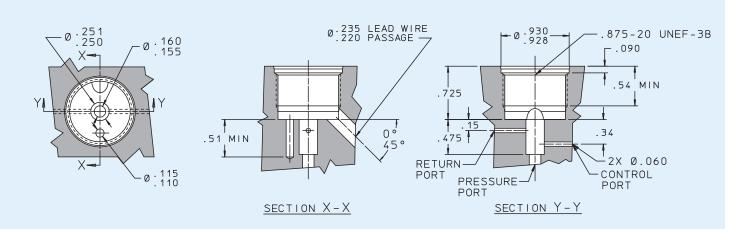
Temperature: -65°F to +275°F Materials: Magnetic path – Nickel plated silicon iron

Flow path – Stainless steels MultiSeal – Polyamide-imide

2 cc/minute maximum internal Threaded retainer nut – Anodized aluminum

INSTALLATION HOLE - SINGLE COIL VALVE

at 3000 psi, zero external



INSTALLATION HOLE - DUAL COIL VALVE

